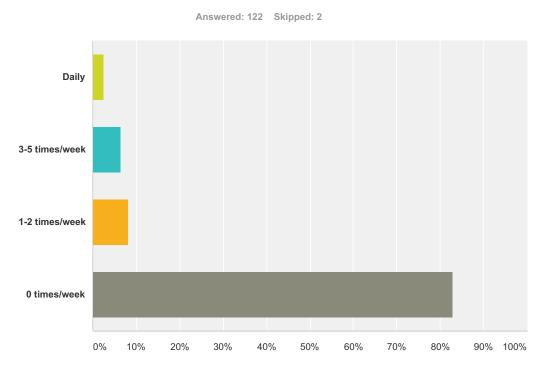
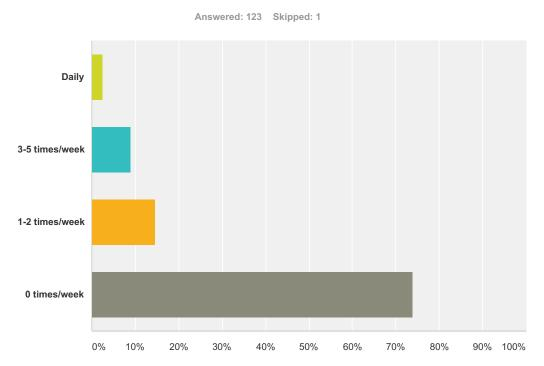


Answer Choices	<ul> <li>Responses</li> </ul>	T
✓ Yes	71.11%	32
∞ No	28.89%	13
Total		45



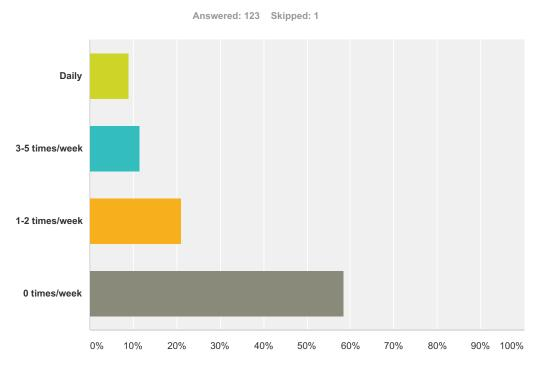
## Q2 Will you plan to walk to school?

Answer Choices	Responses	
Daily	2.46%	3
3-5 times/week	6.56%	8
1-2 times/week	8.20%	10
0 times/week	82.79%	101
Total		122



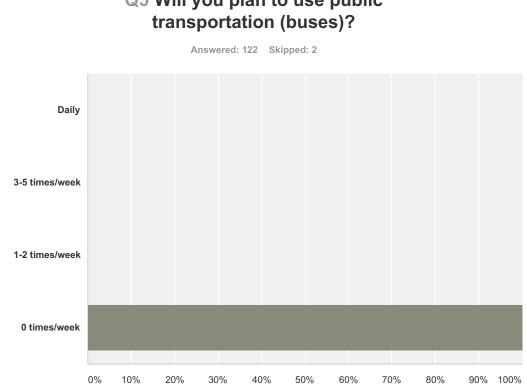
## Q3 Will you plan to bike ride to school?

Answer Choices	Responses	
Daily	2.44%	3
3-5 times/week	8.94%	11
1-2 times/week	14.63%	18
0 times/week	73.98%	91
Total		123



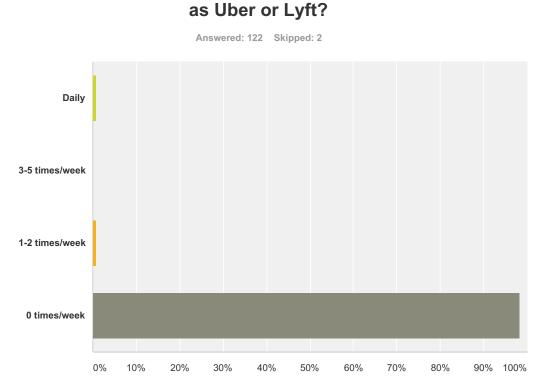
## Q4 Will you plan to carpool?

Answer Choices	Res	sponses
Daily	8.94	<b>4%</b> 11
3-5 times/week	11.3	<b>38%</b> 14
1-2 times/week	21.1	<b>14%</b> 26
0 times/week	58.5	<b>54%</b> 72
Total		123



Answer Choices	Responses
Daily	0.00% 0
3-5 times/week	0.00% 0
1-2 times/week	0.00% 0
0 times/week	<b>100.00%</b> 122
Total	122

## Q5 Will you plan to use public



Q6	Will	you	plan	to	use	а	ride	service	such
as Uber or Lyft?									

Answer Choices	Responses	
Daily	0.82%	1
3-5 times/week	0.00%	0
1-2 times/week	0.82%	1
0 times/week	98.36%	120
Total		122